

Report for ANALYTIC GEOMETRY&CALCULUS II,HONORS ANALYTIC GEOM & CALC II (Maxim Yattselev)

Science - Course Evaluations - 2018 Spring

Project Audience 14 Responses Received 4 Response Ratio 29%

Report Comments

Course (if more than one course is listed, it is a crosslisted course (responses are combined into one report)): 31636-35771(MATH 16600 (LEC) 35771 ANALYTIC GEOMETRY&CALCULUS II,MATH S166 (LEC) 31636 HONORS ANALYTIC GEOM & CALC II)

Prepared by IUPUI Testing Center Creation Date Mon, May 07, 2018



Indiana University–Purdue University Indianapolis

IUPUI Course Evaluations - Spring 2018

Interpretation guidelines

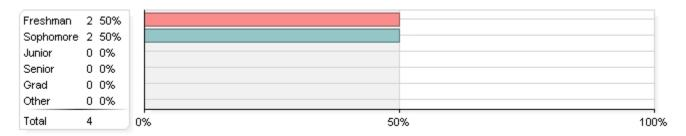
The highest value represents "Strongly Agree" while the value "1" represents "Strongly Disagree". Keep in mind that students completing their course evaluations does not necessarily mean they answered each question. As a result, for some items, you may notice that the total number of responses is lower than it is for others. In these cases, the student decided to skip this question. Students also may have skipped the open-ended questions, thus leaving you with fewer responses in these sections.

This report includes responses from this crosslisted course. The first page of this report lists the classes that are included.

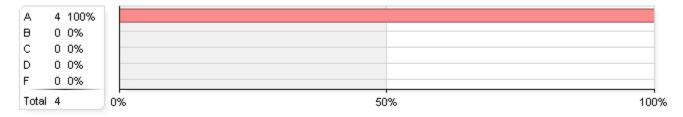
Instructor	Crosslisted Course			
Maxim Yattselev	31636-35771			

School of Science Student Satisfaction and Effective Teaching Behavior Scale - Lecture

A) Class standing




B) Projected Course Grade



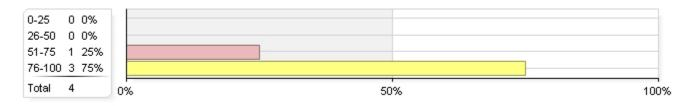
C) Course Required?



D) Course in Major Field?

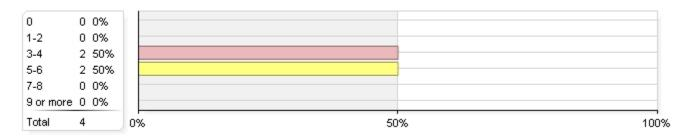


E) Percent of class sessions attended

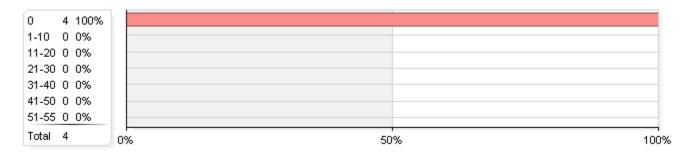


Report for ANALYTIC GEOMETRY&CALCULUS II,HONORS ANALYTIC GEOM & CALC II (Maxim Yattselev)

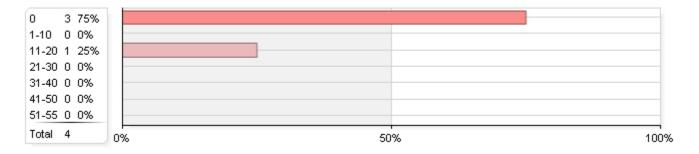
F) Hours/week spent on course outside of class



G) Hours/week employed for pay on campus



H) Hours/week employed for pay off campus



Perceptions Of Your Instructor Maxim Yattselev

	Score Mean	Median	Count	Strongly Disagree 1	Disagree 2	Slightly Disagree 3	Slightly Agree 4	Agree 5	Strongly Agree 6
My instructor is well prepared for class.	5.75	6.00	4	0 %	0 %	0 %	0 %	25 %	75 %
My instructor organizes the class well.	6.00	6.00	4	0 %	0 %	0 %	0 %	0 %	100 %
My instructor presents course material clearly.	6.00	6.00	4	0 %	0 %	0 %	0 %	0 %	100 %
My instructor clearly communicates what is expected of me in this course.	5.75	6.00	4	0 %	0 %	0 %	0 %	25 %	75 %
My instructor clearly communicates the grading policy for this course.	6.00	6.00	4	0 %	0 %	0 %	0 %	0 %	100 %
My instructor grades my work fairly and impartially.	6.00	6.00	4	0 %	0 %	0 %	0 %	0 %	100 %
My instructor maintains good rapport with the class.	6.00	6.00	4	0 %	0 %	0 %	0 %	0 %	100 %
My instructor actively helps students.	5.75	6.00	4	0 %	0 %	0 %	0 %	25 %	75 %

Comparative Mean Scores:

Overall	Your Score 5.91 Department (MATH) 5.19 School (School of Science) 5.26 0.00 1 2 3 4 5 6.00
1. My instructor is well prepared for class.	Your Score 5.75 Department (MATH) 5.28 School (School of Science) 5.39 0.00 1 2 3 4 5 6.00
2. My instructor organizes the class well.	Your Score 6.00 Department (MATH) 5.09 School (School of Science) 5.17 0.00 1 2 3 4 5 6.00
3. My instructor presents course material clearly.	Your Score 6.00 Department (MATH) 4.90 School (School of Science) 5.02 0.00 1 2 3 4 5 6.00
4. My instructor clearly communicates what is expected of me in this course.	Your Score 5.75 Department (MATH) 5.22 School (School of Science) 5.25 0.00 1 2 3 4 5 6.00
5. My instructor clearly communicates the grading policy for this course.	Your Score 6.00 Department (MATH) 5.27 School (School of Science) 5.32 0.00 1 2 3 4 5 6.00

Comparative Mean Scores: (continued)

6. My instructor grades my work fairly and impartially.	Your Score 6.00 Department (MATH) 5.39 School (School of Science) 5.42 0.00 1 2 3 4 5 6.00
7. My instructor maintains good rapport with the class.	Your Score 6.00 Department (MATH) 5.20 School (School of Science) 5.28 0.00 1 2 3 4 5 6.00
8. My instructor actively helps students.	Your Score 5.75 Department (MATH) 5.14 School (School of Science) 5.23 0.00 1 2 3 4 5 6.00

Satisfaction With Your Instructor Maxim Yattselev

	Score Mean	Median	Count	Strongly Disagree 1	Disagree 2	Slightly Disagree 3	Slightly Agree 4	Agree 5	Strongly Agree 6
Overall, I am satisfied with how the instructor conducts this course.	5.75	6.00	4	0 %	0 %	0 %	0 %	25 %	75 %
Overall, I am satisfied with the educational experience this instructor provides.	5.75	6.00	4	0 %	0 %	0 %	0 %	25 %	75 %
I would enjoy taking another class from this instructor.	5.75	6.00	4	0 %	0 %	0 %	0 %	25 %	75 %

Comparative Mean Scores:

Overall	Your Score 5.75 Department (MATH) 4.85 School (School of Science) 4.95 0.00 1 2 3 4 5 6.00
1. Overall, I am satisfied with how the instructor conducts this course.	Your Score 5.75- Department (MATH) 4.94- School (School of Science) 5.01- 0.00 1 2 3 4 5 6.00
2. Overall, I am satisfied with the educational experience this instructor provides.	Your Score 5.75 Department (MATH) 4.93 School (School of Science) 5.03 0.00 1 2 3 4 5 6.00
3. I would enjoy taking another class from this instructor.	Your Score 5.75 Department (MATH) 4.69 School (School of Science) 4.82 0.00 1 2 3 4 5 6.00